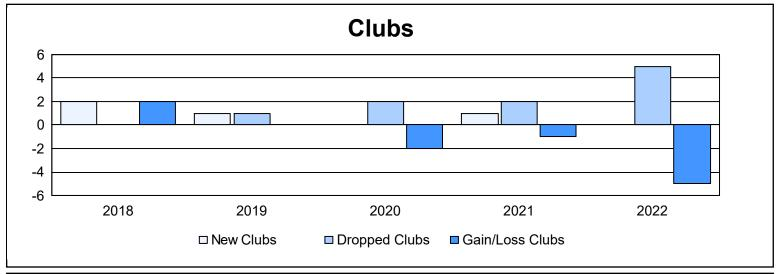
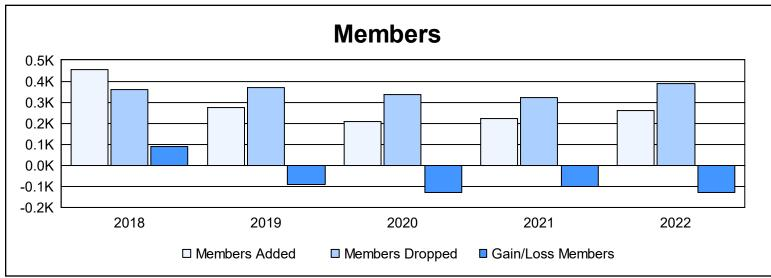
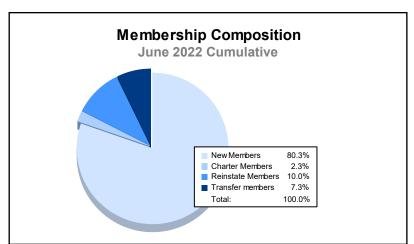
District 24 L

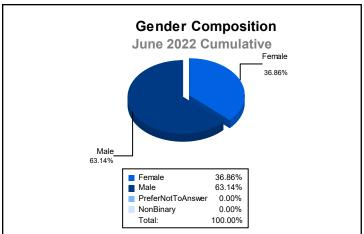
As of June 2022 Cumulative

Year	New Clubs	Dropped Clubs	Gain/ Loss Clubs	New Members	Charter Members	Reinstate Members	Transfer Members	Total Member Added	Total Members Dropped	Gain/ Loss Members
2017-2018	2	0	2	272	128	22	31	453	362	91
2018-2019	1	1	0	220	30	4	20	274	367	-93
2019-2020	0	2	-2	152	4	30	20	206	334	-128
2020-2021	1	2	-1	169	21	19	14	223	324	-101
2021-2022	0	5	-5	208	6	26	19	259	387	-128
Average	1	2	-1	204	38	20	21	283	355	-72









MBR0065 Page 2 of 2 4/10/2023 8:12:58AM